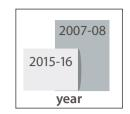
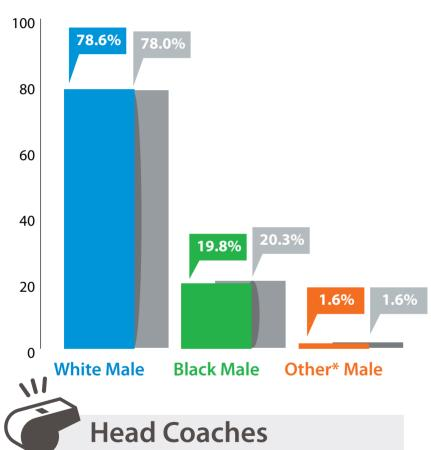
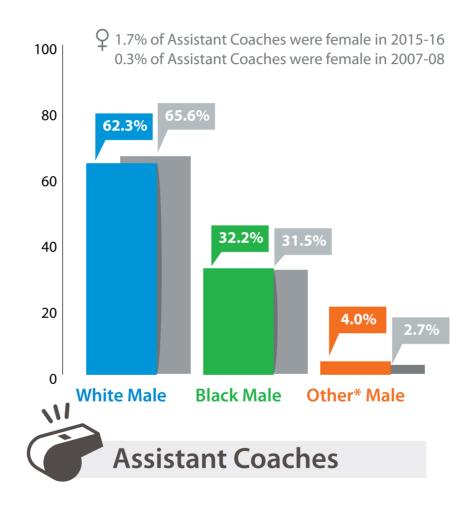


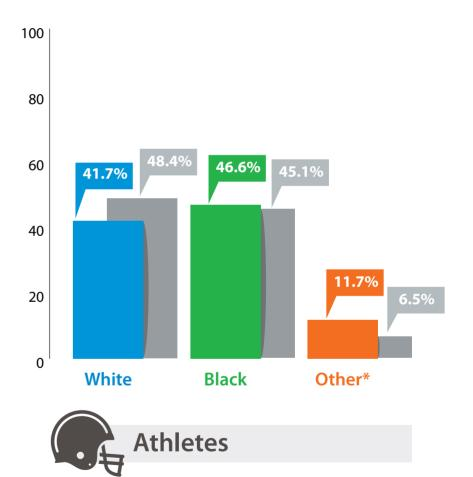
FCS Football

Racial and Gender Diversity among Coaches and Athletes, 2015-16 vs. 2007-08[†]









SOURCE:

National Collegiate Athletic Association. (2016).

NOTES:

The figures for each category might not total 100% exactly because of rounding to the nearest tenth of a percentage.

2007-08 is used as the comparison year since the NCAA reporting method was different in prior years.

* Other: Hispanic/Latino, Asian, Native Hawaiian/Pacific Islander, two or more races, etc.

† Historically Black Institutions INCLUDED

